FRONT LOADED TOWNHOME COLLECTION





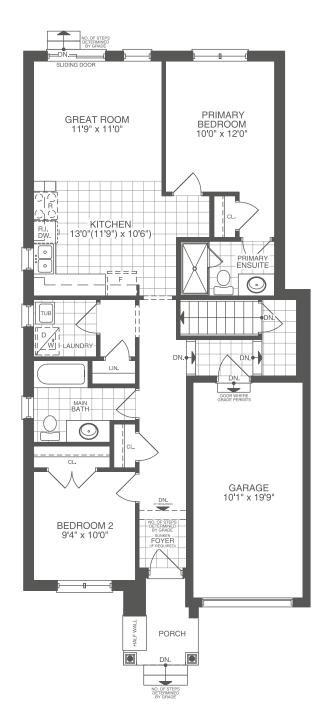


THE ACORN

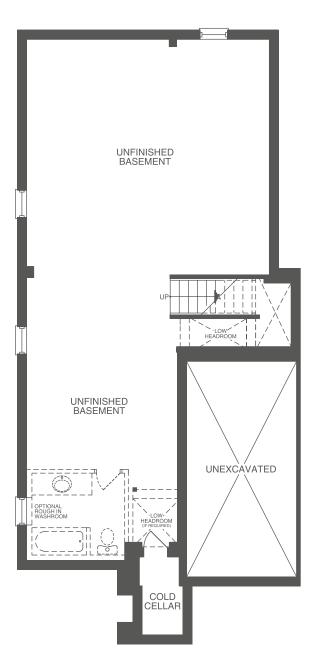
END UNIT, ELEVATIONS A & B 2 BEDS | 2 BATHS

1033 SQ. FT. +751 SQ. FT. OPT. FINISHED BASEMENT

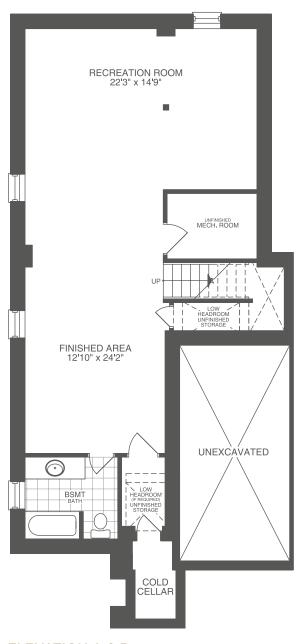




ELEVATION A & B FIRST FLOOR



ELEVATION A & B BASEMENT



ELEVATION A & B OPT. FINISHED BASEMENT

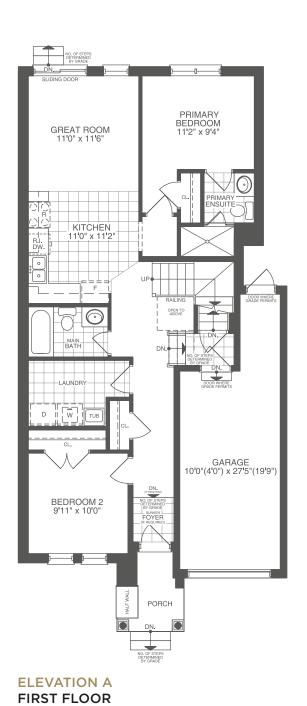


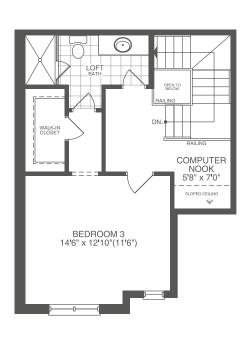
THE WHITETAIL

INTERIOR UNIT, ELEVATIONS A & B 3 BEDS | 3 BATHS

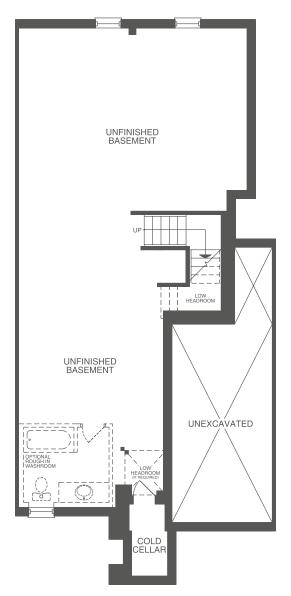
1520 SQ. FT. (A), 1518 SQ. FT. (B) +725 SQ. FT. OPT. FINISHED BASEMENT



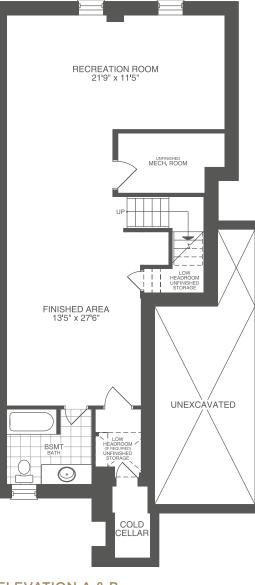




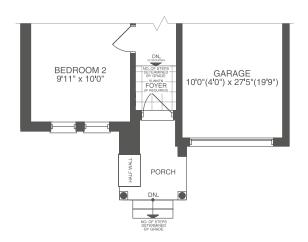
ELEVATION A & B LOFT



ELEVATION A & B BASEMENT



ELEVATION A & B
OPT. FINISHED BASEMENT



ELEVATION B FIRST FLOOR